

# Pump with peripheral impeller





#### **PERFORMANCE RANGE**

- Flow rate up to **10 l/min** (0.6 m<sup>3</sup>/h)
- 60 Hz: head up to 55 m
- 50 Hz: head up to 42 m

#### **APPLICATION LIMITS**

- Manometric suction lift up to 8 m
- Liquid temperature between -10 °C and +90 °C
- Ambient temperature between -10 °C and +45 °C
- Max. working pressure 10 bar
- Continuous service \$1

### **CONSTRUCTION AND SAFETY STANDARDS**

EN 60335-1 EN 60034-1 IEC 60034-1 CEI 61-150 CEI 2-3



#### **CERTIFICATIONS**

COMPANY WITH MANAGEMENT SYSTEM CERTIFIED BY DNV ISO 9001: QUALITY ISO 14001: ENVIRONMENT AND SAFETY

#### **INSTALLATION AND USE**

Suitable for use with clean water and liquids that are not chemically aggressive towards the materials from which the pump is made. The design of this particularly compact brass pump offers an effective guarantee against the formation of rust and oxidation; as a result they are recommended for use in industrial applications such as cooling and conditioning.

The pump should be installed in an enclosed environment, or at least sheltered from inclement weather.

#### **PATENTS - TRADE MARKS - MODELS**

• Motor bracket: patented n° IT1243605

#### **OPTIONALS AVAILABLE ON REQUEST**

- Special mechanical seal
- EN 10088-3 1.4401 (AISI 316) stainless steel motor shaft
- Other voltages

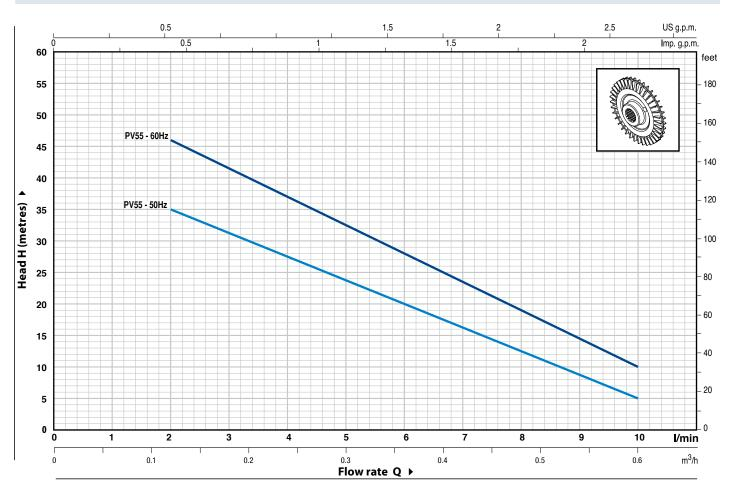
# **GUARANTEE**

2 years subject to terms and conditions



## **CHARACTERISTIC CURVES AND PERFORMANCE DATA**

## **60/50 Hz n= 3450/2900 1/min** HS= 0 m



MODEL		PO	<b>NE</b> R		m³/h	0	0.12	0.18	0.24	0.30	0.36	0.42	0.48	0.54	0.60
Single-phase	Three-phase	kW	HP	Q	l/min	0	2	3	4	5	6	7	8	9	10
PVm 55	DV EE	0.18 0.	0.25	н	50 Hz	42	35	31	27.5	24	20.5	16	12.5	9	5
	PV 55			metres	60 Hz	55	46	41.5	37	32.5	28	23.5	19	14.5	10

**Q** = Flow rate **H** = Total manometric head **HS** = Suction height

Tolerance of characteristic curves in compliance with EN ISO 9906 Grade 3.

<sup>■</sup> The PV 55 pump is designed to work at 50 Hz and 60 Hz (see the characteristic curves)



POS	. COMPONENT	CONSTRUCTIO	ON CHARACTE	RISTICS									
1	PUMP BODY	<b>Brass</b> , with threa	Brass, with threaded ports in compliance with ISO 228/1										
2	PUMP BODY BACK-PLATE	Brass											
3	MOTOR BRACKET	Aluminium											
4	IMPELLER	Brass, with perip	Brass, with peripheral radial vanes										
5	MOTOR SHAFT	Stainless steel EN 10088-3 - 1.4104											
6	MECHANICAL SEAL	Seal <sup>Model</sup> MG1-12E	Shaft Diameter Ø 12 mm	Stationary ring Silicon carbide	Materials Rotational ring Graphite	Elastomer EPDM							
7	BEARINGS	6201 ZZ / 6201 Z	ZZ										
8	CAPACITOR	<b>Capacitance</b> 230÷240 V (50÷60 H. <b>10</b> μF 450 VL	z) 110 V (50÷ <b>25</b> μF 25	·									

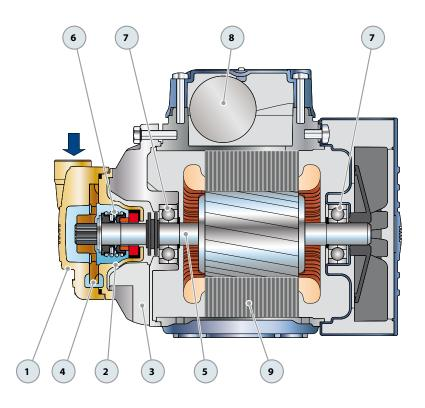
9 ELECTRIC MOTOR

**PVm**: single-phase 230 V - 50÷60 Hz with thermal overload protector built-in to the winding.

**PV**: three-phase 230/400 V - 50÷60 Hz.

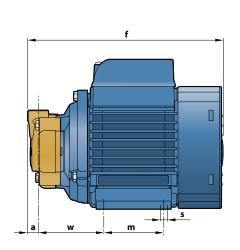
**■ Pump fitted with the three-phase motor option offers IE2 (IEC 60034-30) class high performance** 

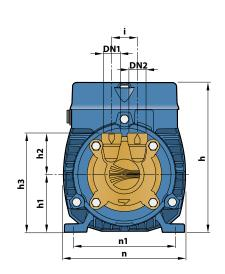
Insulation: F class.Protection: IP X4.

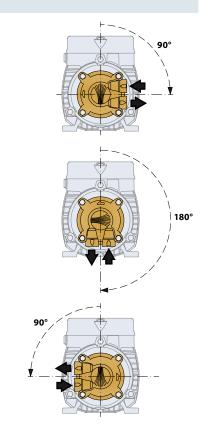




## **DIMENSIONS AND WEIGHT**







When rotating the pump body it is also necessary to rotate the pump body back-plate

MODEL PORTS			DIMENSIONS mm										kg				
Single-phase	Three-phase	DN1	DN2	a	f	h	h1	h2	h3	i	m	n	n1	w	s	1~	3~
PVm 55	PV 55	1/4"	1/4"	11	188	145	56	40	96	25	55	118	93-100	63	7	4.5	4.5

## **ABSORPTION**

MODEL	VOLTAGE (single-phase)							
Single-phase	230 V	240 V	115 V					
PVm 55 ( <b>60Hz</b> )	<b>2.0</b> A	<b>1.9</b> A	<b>4.0</b> A					
PVm 55 ( <b>50Hz</b> )	1.6 A	1.5 A	<b>3.2</b> A					

MODEL	VOLTAGE (three-phase)						
Three-phase	230 V	400 V					
PV 55 ( <b>50÷60Hz</b> )	<b>1.7</b> A	<b>1.0</b> A					

# **PALLETIZATION**

МС		GROUP	CONTAINER						
		n°	Н	k	g	n°	Н	k	g
Single-phase	Three-phase	pumps	(mm)	1~	3~	pumps	(mm)	1~	3~
PVm 55	PV 55	238	1240	1095	1095	306	1563	1401	1401

